

1 Product profile

1.1 General description

PNP general-purpose transistors in a small SOT23 (TO-236AB) Surface-Mounted Device (SMD) plastic package.

Table 1. Product overview

Type number	Package	NPN complement	
	Nexperia	JEDEC	
BC856	SOT23	TO-236AB	BC846
BC856A			BC846A
BC856B			BC846B
BC857			BC847
BC857A	-		BC847A
BC857B			BC847B
BC857C			BC847C
BC858B	-		BC848B

1.2 Features and benefits

- Low current (max. 100 mA)
- Low voltage (max. 65 V)
- AEC-Q101 qualified

1.3 Applications

· General-purpose switching and amplification



1.4 Quick reference data

Table 2. Quick reference data

 T_{amb} = 25 °C unless otherwise specified.

V _{CEO} collector-emitter voltage open base BC856 - - BC857 - -	-65	
BC857	-65	
	-03	V
	-45	V
BC858B	-30	V
I _C collector current	-100	mA
I _{CM} peak collector current	-200	mA
h_{FE} DC current gain $V_{CE} = -5 \text{ V}; I_C = -2 \text{ mA}$		
BC856 125 -	475	-
BC857 125 -	800	-
BC856A; BC857A 125 -	250	-
BC856; BC857B; BC858B 220 -	475	-
BC857C 420 -	800	-

2 Pinning information

Table 3. Pinning information

Pin	Symbol	Description	Simplified outline	Graphic symbol
1	В	base		
2	Е	emitter	3	C
3	С	collector	1 2	BE sym132

3 Ordering information

Table 4. Ordering information

Type number	Package						
	Name	Name Description					
BC856	TO-236AB	Plastic surface-mounted package; 3 leads	SOT23				
BC856A							
BC856B							
BC857							
BC857A							
BC857B							
BC857C							
BC858B							

4 Marking

Table 5. Marking codes

Type number		Marking code
BC856	[1]	3D%
BC856A	[1]	3A%
BC856B	[1]	3B%
BC857	[1]	3H%
BC857A	[1]	3E%
BC857B	[1]	3F%
BC857C	[1]	3G%
BC858B	[1]	3K%

^{[1] % =} placeholder for manufacturing site code

5 Limiting values

Table 6. Limiting values

In accordance with the Absolute Maximum Rating System (IEC 60134).

Symbol	Parameter	Conditions		Min	Max	Unit
V _{CBO}	collector-base voltage	open emitter				
	BC856			-	-80	V
	BC857			-	-50	V
	BC858B			-	-30	V
V_{CEO}	collector-emitter voltage	open base				
	BC856			-	-65	V
	BC857			-	-45	V
	BC858B			-	-30	V
V _{EBO}	emitter-base voltage	open collector		-	-5	V
I _C	collector current			-	-100	mA
I _{CM}	peak collector current			-	-200	mA
I _{BM}	peak base current			-	-200	mA
P _{tot}	total power dissipation	T _{amb} ≤ 25 °C	[1]	-	250	mW
T _j	junction temperature			-	150	°C
T _{amb}	ambient temperature			-65	150	°C
T _{stg}	storage temperature			-65	150	°C

^[1] Device mounted on an FR4 Printed-Circuit-Board (PCB); single-sided copper; tin-plated and standard footprint.

6 Thermal characteristics

Table 7. Thermal characteristics

Symbol	Parameter	Conditions		Min	Тур	Max	Unit
$R_{th(j-a)}$	thermal resistance from junction to ambient	in free air	[1]	-	-	500	K/W

[1] Device mounted on an FR4 PCB; single-sided copper; tin-plated and standard footprint.

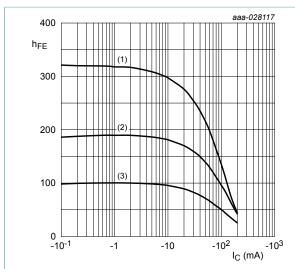
7 Characteristics

Table 8. Characteristics

 T_{amb} = 25 °C unless otherwise specified.

Symbol	Parameter	Conditions		Min	Тур	Max	Unit
I _{CBO}	collector-base	V _{CB} = -30 V; I _E = 0		-	-1	-15	nA
	cut-off current	V _{CB} = -30 V; I _E = 0; T _j = 150 °C		-	-	-4	μA
I _{EBO}	emitter-base cut-off current	V _{EB} = -5 V; I _C = 0		-	-	-100	nA
h _{FE}	DC current gain			'	,		'
	BC856	$V_{CE} = -5 \text{ V}; I_{C} = -2 \text{ mA}$		125	-	475	
	BC857			125	-	800	
BC856A; BC857A	BC856A; BC857A			125	-	250	
BC856B; BC857B; BC858B				220	-	475	
	BC857C			420	-	800	
V _{CEsat} collector-emitter		I _C = -10 mA; I _B = -0.5 mA		-	-75	-300	mV
	saturation voltage	I _C = -100 mA; I _B = -5 mA	[1]	-	-250	-650	mV
V _{BEsat}		I _C = -10 mA; I _B = -0.5 mA		-	-700	-	mV
	voltage	I _C = -100 mA; I _B = -5 mA	[1]	-	-850	-	mV
V_{BE}	base-emitter voltage	$V_{CE} = -5 \text{ V}; I_{C} = -2 \text{ mA}$		-600	-650	-750	mV
		V _{CE} = -5 V; I _C = -10 mA		-	-	-820	mV
f _T	transition frequency	$V_{CE} = -5 \text{ V}; I_{C} = -10 \text{ mA}; f = 100 \text{ MHz}$		100	-	-	MHz
C _c	collector capacitance	$V_{CB} = -10 \text{ V}; I_E = I_e = 0 \text{ A}; f = 1 \text{ MHz}$		-	4.5	-	pF
F	noise figure	I_C = -200 μA; V_{CE} = -5 V; R_S = 2 kΩ; f = 1 kHz; B = 200Hz		-	2	10	dB

^[1] pulsed; $t_p \le 300 \ \mu s$; $\delta \le 0.02$



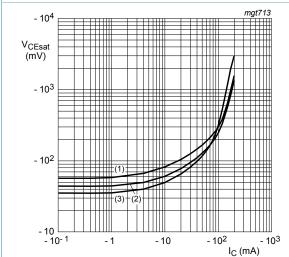
$$V_{CE}$$
 = -5 V

(1)
$$T_{amb}$$
 = 150 °C

(2)
$$T_{amb} = 25 \, ^{\circ}C$$

(3)
$$T_{amb} = -55$$
 °C

Figure 1. BC856A; BC857A: DC current gain as a function of collector current; typical values



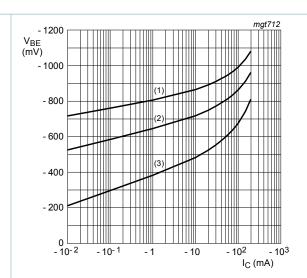
$$I_{\rm C}/I_{\rm B} = 20$$

(1)
$$T_{amb} = 150 \, ^{\circ}C$$

(2)
$$T_{amb} = 25 \, ^{\circ}C$$

(3)
$$T_{amb} = -55$$
 °C

Figure 3. BC856A; BC857A: Collector-emitter saturation voltage as a function of collector current; typical values



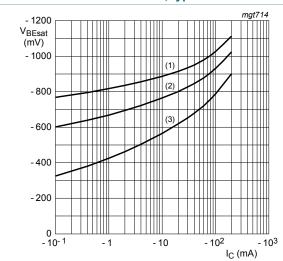
$$V_{CE} = -5 V$$

(1)
$$T_{amb} = -55 \, ^{\circ}C$$

(2)
$$T_{amb} = 25 \, ^{\circ}C$$

(3)
$$T_{amb} = 150 \, ^{\circ}C$$

Figure 2. BC856A; BC857A: Base-emitter voltage as a function of collector current; typical values



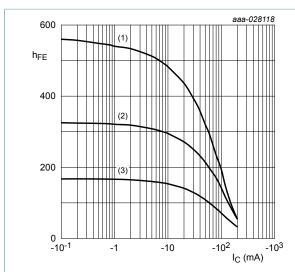
$$I_{\rm C}/I_{\rm B} = 20$$

(1)
$$T_{amb} = -55 \,^{\circ}C$$

(2)
$$T_{amb} = 25 \, ^{\circ}C$$

(3)
$$T_{amb} = 150 \, ^{\circ}C$$

Figure 4. BC856A; BC857A: Base-emitter saturation voltage as a function of collector current; typical values

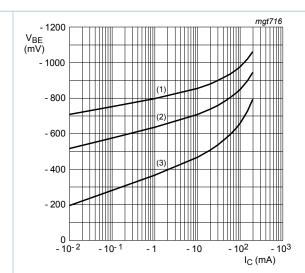


$$V_{CE}$$
 = -5 V

(1)
$$T_{amb}$$
 = 150 °C

(2)
$$T_{amb} = 25 \, ^{\circ}C$$

$$(3) T_{amb} = -55 °C$$



$$V_{CE} = -5 V$$

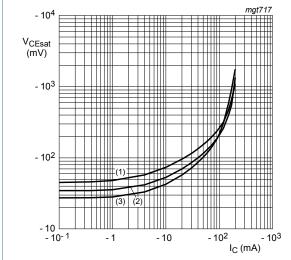
(1)
$$T_{amb} = -55 \, ^{\circ}C$$

(2)
$$T_{amb} = 25 \, ^{\circ}C$$

(3)
$$T_{amb} = 150 \, ^{\circ}C$$

Figure 5. BC856B; BC857B; BC858B: DC current gain as Figure 6. BC856B; BC857B; BC858B: Base-emitter a function of collector current; typical values





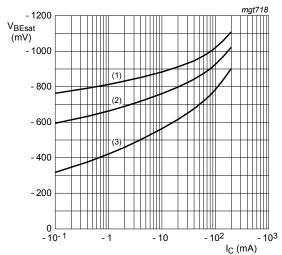
$$I_{\rm C}/I_{\rm B} = 20$$

(1)
$$T_{amb} = 150 \, ^{\circ}C$$

(2)
$$T_{amb} = 25 \, ^{\circ}C$$

(3)
$$T_{amb} = -55$$
 °C

Figure 7. BC856B; BC857B; BC858B: Collector-emitter saturation voltage as a function of collector current; typical values



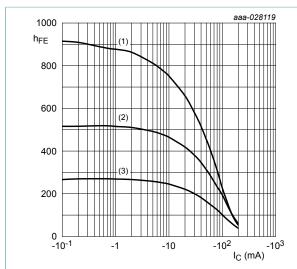
$$I_{\rm C}/I_{\rm B} = 20$$

(1)
$$T_{amb} = -55 \,^{\circ}C$$

(2)
$$T_{amb} = 25 \, ^{\circ}C$$

(3)
$$T_{amb} = 150 \, ^{\circ}C$$

Figure 8. BC856B; BC857B; BC858B: Base-emitter saturation voltage as a function of collector current; typical values



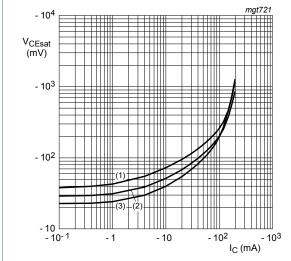
$$V_{CE} = -5 V$$

(1)
$$T_{amb}$$
 = 150 °C

(2)
$$T_{amb} = 25 \, ^{\circ}C$$

(3)
$$T_{amb} = -55$$
 °C

Figure 9. BC857C: DC current gain as a function of collector current; typical values



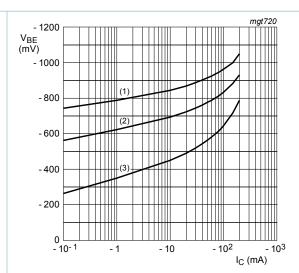
$$I_{\rm C}/I_{\rm B} = 20$$

(1)
$$T_{amb} = 150 \, ^{\circ}C$$

(2)
$$T_{amb} = 25 \, ^{\circ}C$$

(3)
$$T_{amb} = -55$$
 °C

Figure 11. BC857C: Collector-emitter saturation voltage as a function of collector current; typical values



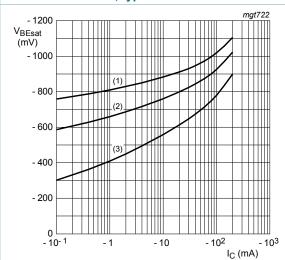
$$V_{CE} = -5 V$$

(1)
$$T_{amb} = -55 \, ^{\circ}C$$

(2)
$$T_{amb} = 25 \, ^{\circ}C$$

(3)
$$T_{amb} = 150 \, ^{\circ}C$$

Figure 10. BC857C: Base-emitter voltage as a function of collector current; typical values



$$I_{\rm C}/I_{\rm B} = 20$$

(1)
$$T_{amb} = -55 \,^{\circ}C$$

(2)
$$T_{amb} = 25 \, ^{\circ}C$$

(3)
$$T_{amb} = 150 \, ^{\circ}C$$

Figure 12. BC857C: Base-emitter saturation voltage as a function of collector current; typical values

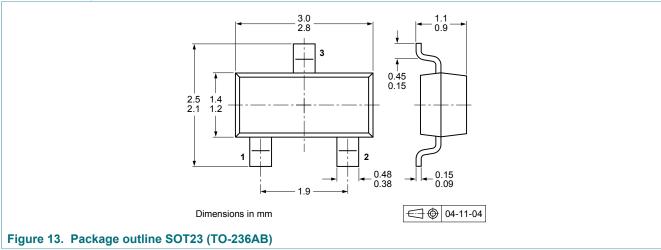
8 Test information

8.1 Quality information

This product has been qualified in accordance with the Automotive Electronics Council (AEC) standard Q101 - Stress test qualification for discrete semiconductors, and is suitable for use in automotive applications.

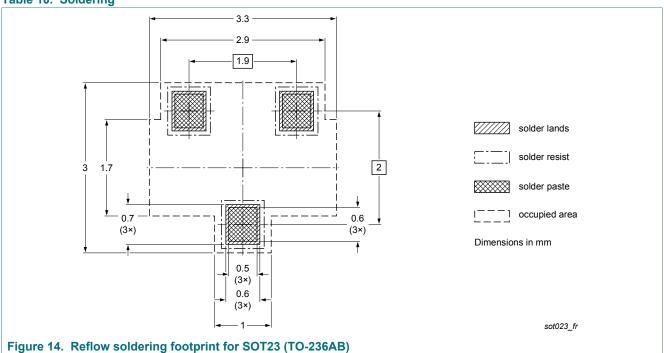
9 Package outline

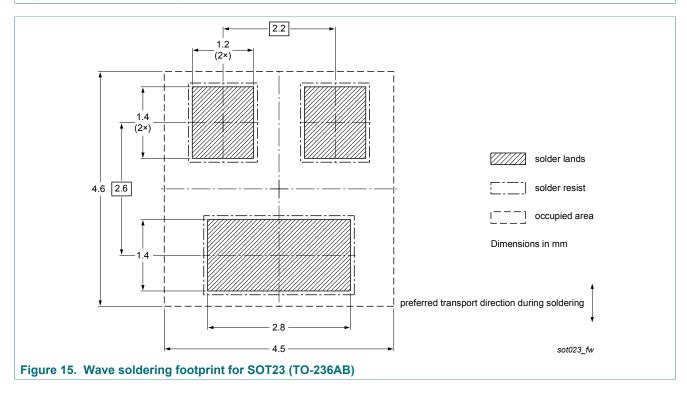




10 Soldering

Table 10. Soldering





11 Revision history

Table 11. Revision history

Table III Revielell Illetery				
Document ID	Release date	Data sheet status	Change notice	Supersedes
BC856_BC857_BC858 v.7	20180416	Product data sheet	-	BC856_BC857_BC858 v.6
Modifications:	The format of Nexperia. Legal texts ha		company name wh	ere appropriate.
BC856_BC857_BC858 v.6	20040106	Product data sheet	-	BC856_BC857_BC858 v.5

12 Legal information

12.1 Data sheet status

Document status ^{[1][2]}	Product status ^[3]	Definition
Objective [short] data sheet	Development	This document contains data from the objective specification for product development.
Preliminary [short] data sheet	Qualification	This document contains data from the preliminary specification.
Product [short] data sheet	Production	This document contains the product specification.

- Please consult the most recently issued document before initiating or completing a design.
- The term 'short data sheet' is explained in section "Definitions". [2] [3]
- The product status of device(s) described in this document may have changed since this document was published and may differ in case of multiple devices. The latest product status information is available on the Internet at URL http://www.nexperia.com.

12.2 Definitions

Draft — The document is a draft version only. The content is still under internal review and subject to formal approval, which may result in modifications or additions. Nexperia does not give any representations or warranties as to the accuracy or completeness of information included herein and shall have no liability for the consequences of use of such information.

Short data sheet — A short data sheet is an extract from a full data sheet with the same product type number(s) and title. A short data sheet is intended for quick reference only and should not be relied upon to contain detailed and full information. For detailed and full information see the relevant full data sheet, which is available on request via the local Nexperia sales office. In case of any inconsistency or conflict with the short data sheet, the full data sheet shall prevail.

Product specification — The information and data provided in a Product data sheet shall define the specification of the product as agreed between Nexperia and its customer, unless Nexperia and customer have explicitly agreed otherwise in writing. In no event however, shall an agreement be valid in which the Nexperia product is deemed to offer functions and qualities beyond those described in the Product data sheet.

12.3 Disclaimers

Limited warranty and liability - Information in this document is believed to be accurate and reliable. However, Nexperia does not give any representations or warranties, expressed or implied, as to the accuracy or completeness of such information and shall have no liability for the consequences of use of such information. Nexperia takes no responsibility for the content in this document if provided by an information source outside of Nexperia. In no event shall Nexperia be liable for any indirect, incidental, punitive, special or consequential damages (including - without limitation lost profits, lost savings, business interruption, costs related to the removal or replacement of any products or rework charges) whether or not such damages are based on tort (including negligence), warranty, breach of contract or any other legal theory. Notwithstanding any damages that customer might incur for any reason whatsoever, Nexperia's aggregate and cumulative liability towards customer for the products described herein shall be limited in accordance with the Terms and conditions of commercial sale of Nexperia.

Right to make changes — Nexperia reserves the right to make changes to information published in this document, including without limitation specifications and product descriptions, at any time and without notice. This document supersedes and replaces all information supplied prior to the publication hereof.

Applications — Applications that are described herein for any of these products are for illustrative purposes only. Nexperia makes no representation or warranty that such applications will be suitable for the specified use without further testing or modification. Customers are responsible for the design and operation of their applications and products using Nexperia products, and Nexperia accepts no liability for any assistance with applications or customer product design. It is customer's sole responsibility to determine whether the Nexperia product is suitable and fit for the customer's applications and products planned, as well as for the planned application and use of customer's third party customer(s). Customers should provide appropriate design and operating safeguards to minimize the risks associated with their applications and products. Nexperia does not accept any liability related to any default, damage, costs or problem which is based on any weakness or default in the customer's applications or products, or the application or use by customer's third party customer(s). Customer is responsible for doing all necessary testing for the customer's applications and products using Nexperia products in order to avoid a default of the applications and the products or of the application or use by customer's third party customer(s). Nexperia does not accept any liability in this respect.

Limiting values — Stress above one or more limiting values (as defined in the Absolute Maximum Ratings System of IEC 60134) will cause permanent damage to the device. Limiting values are stress ratings only and (proper) operation of the device at these or any other conditions above those given in the Recommended operating conditions section (if present) or the Characteristics sections of this document is not warranted. Constant or repeated exposure to limiting values will permanently and irreversibly affect the quality and reliability of the device.

Terms and conditions of commercial sale — Nexperia products are sold subject to the general terms and conditions of commercial sale, as published at http://www.nexperia.com/profile/terms, unless otherwise agreed in a valid written individual agreement. In case an individual agreement is concluded only the terms and conditions of the respective agreement shall apply. Nexperia hereby expressly objects to applying the customer's general terms and conditions with regard to the purchase of Nexperia products by

No offer to sell or license — Nothing in this document may be interpreted or construed as an offer to sell products that is open for acceptance or the grant, conveyance or implication of any license under any copyrights, patents or other industrial or intellectual property rights.

Suitability for use in automotive applications — This Nexperia product has been qualified for use in automotive applications. Unless otherwise agreed in writing, the product is not designed, authorized or warranted to be suitable for use in life support, life-critical or safety-critical systems or equipment, nor in applications where failure or malfunction of an Nexperia product can reasonably be expected to result in personal injury, death or severe property or environmental damage. Nexperia and its suppliers accept no liability for inclusion and/or use of Nexperia products in such equipment or applications and therefore such inclusion and/or use is at the customer's own

BC856 BC857 BC858

All information provided in this document is subject to legal disclaimers.

© Nexperia B.V. 2018. All rights reserved.

BC856; BC857; BC858

65 V, 100 mA PNP general-purpose transistors

Quick reference data — The Quick reference data is an extract of the product data given in the Limiting values and Characteristics sections of this document, and as such is not complete, exhaustive or legally binding.

Export control — This document as well as the item(s) described herein may be subject to export control regulations. Export might require a prior authorization from competent authorities.

Translations — A non-English (translated) version of a document is for reference only. The English version shall prevail in case of any discrepancy between the translated and English versions.

12.4 Trademarks

Notice: All referenced brands, product names, service names and trademarks are the property of their respective owners.

Contents

1	Product profile	1
1.1	General description	
1.2	Features and benefits	1
1.3	Applications	1
1.4	Quick reference data	2
2	Pinning information	2
3	Ordering information	3
4	Marking	
5	Limiting values	4
6	Thermal characteristics	4
7	Characteristics	5
8	Test information	g
8.1	Quality information	g
9	Package outline	
10	Soldering	
11	Revision history	
12	Legal information	

Please be aware that important notices concerning this document and the product(s) described herein, have been included in section 'Legal information'.

Mouser Electronics

Authorized Distributor

Click to View Pricing, Inventory, Delivery & Lifecycle Information:

Nexperia:

BC856B /T3 BC857 T/R BC857A T/R BC857B /T3 BC857C /T3 BC858B /T3 BC858B T/R BC856A,215 BC856B,235 BC856B,215 BC856,215 BC857C,235 BC857C,215 BC857C,215 BC858B,235 BC858B,235 BC858B,215 BC856BMSYL